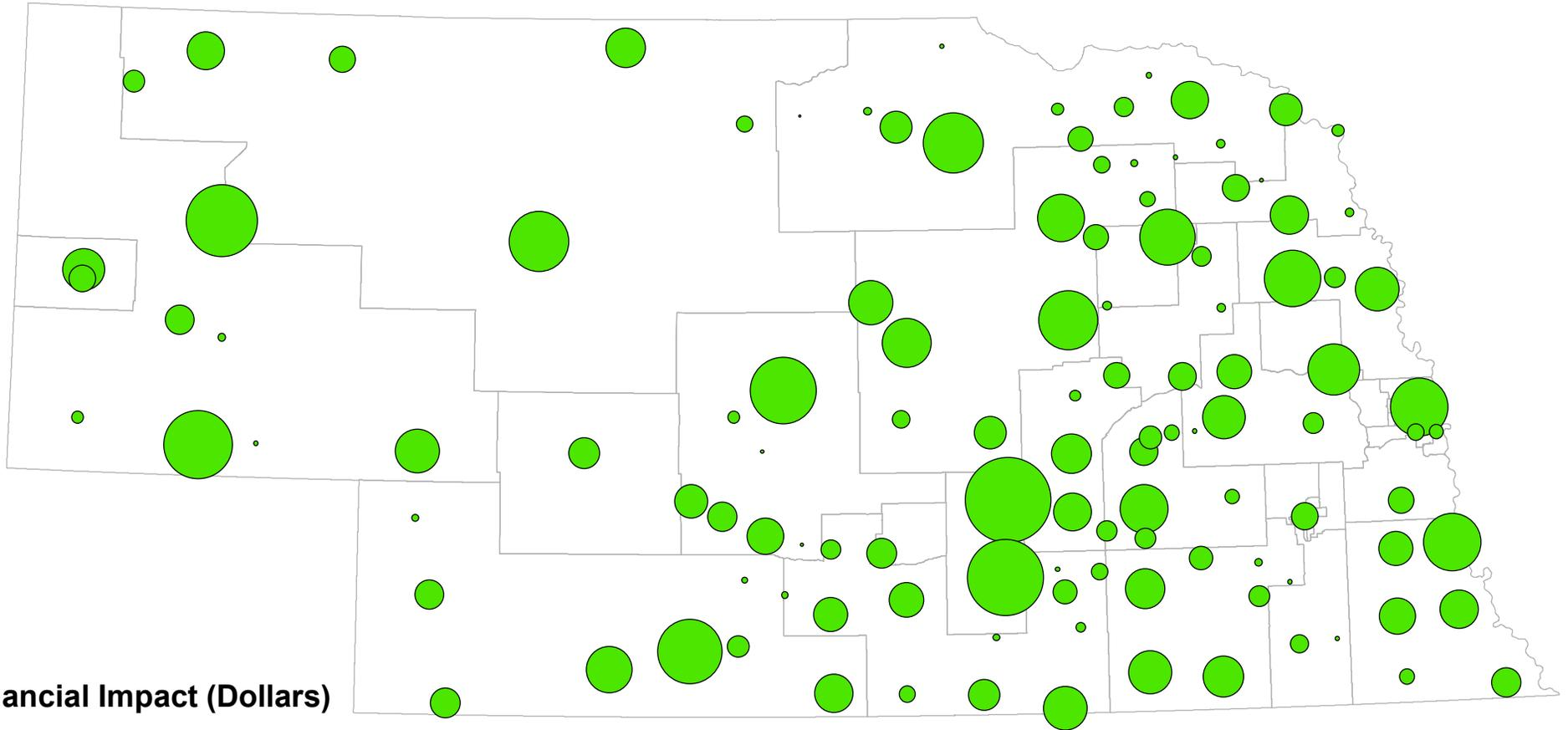


# Financial Impact of All-Time Obligated Nebraska Loan Repayment and Nebraska Student Loan Programs Providers on Nebraska



**Financial Impact (Dollars)**

**Impact**

- 1,000,000
- 5,000,000
- 10,000,000
- 50,000,000
- 100,000,000

□ Legislative Districts

Professions and Their Total Impacts on the State: (\$7,823,039,583)

Medicine: \$5,520,783,333  
 Advanced Practice Registered Nurse: \$364,466,667  
 Physician Assistant: \$1,404,958,333  
 Dentist: \$219,066,667  
 Occupational Therapy: \$62,910,000  
 Physical Therapy: \$46,327,500  
 Pharmacist: \$204,527,083  
 \*Behavioral Health: Unable to Determine  
 (Blue Springs, Bradshaw, Hampton, and Saronville have had participants that have a profession of Behavioral Health and so are excluded from this map)

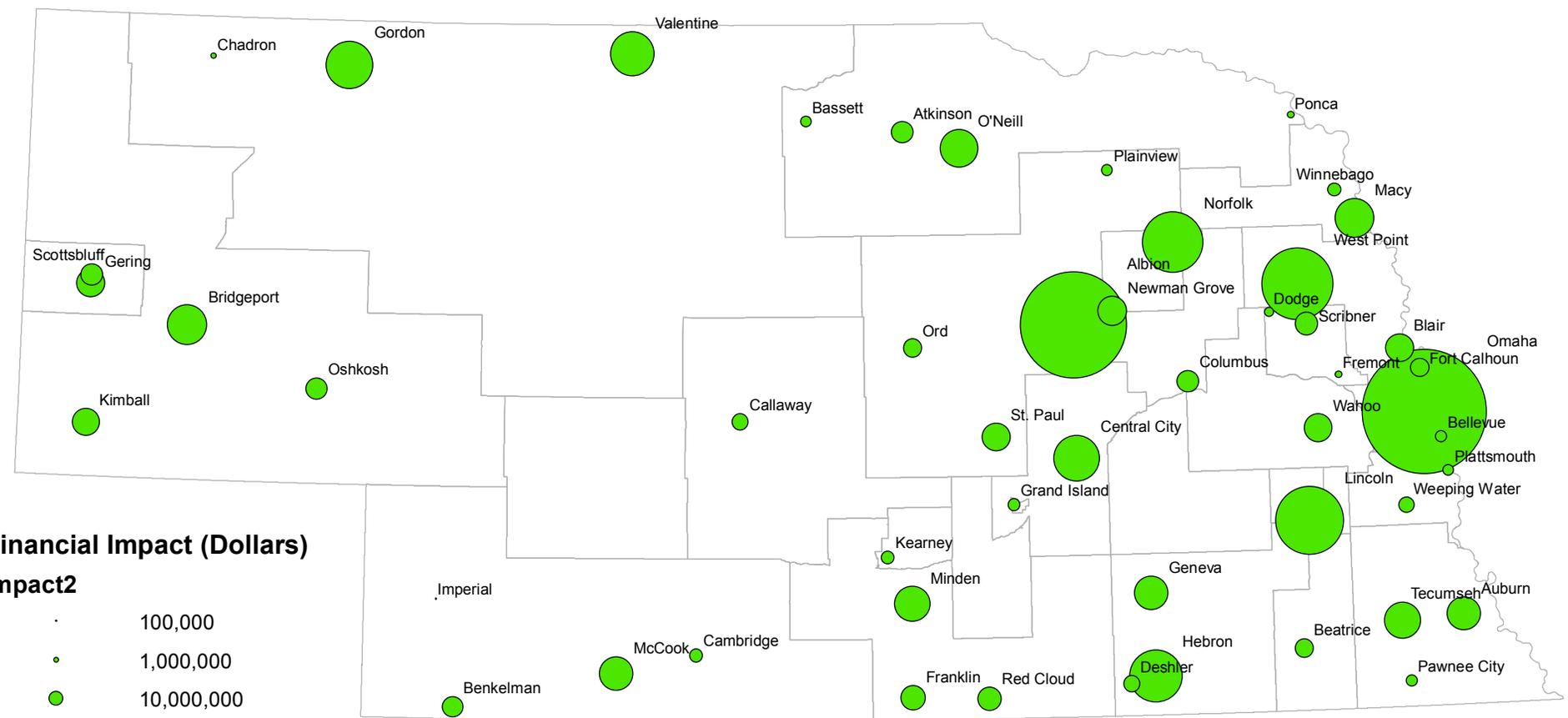
Cities Individually Range from \$642,000 to \$426,416,667

Cartography: Ryan Ossell | Community and Regional Planning Student | DHHS Intern  
 For: Rachael Wolfe | Health Program Manager  
 Rachael.Wolfe@nebraska.gov

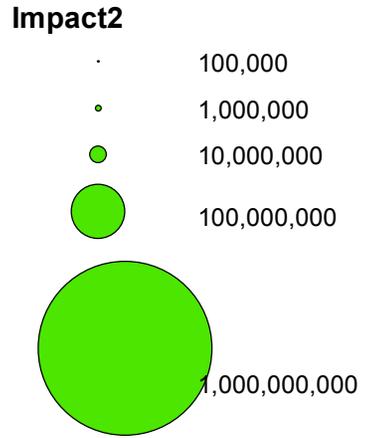
Source: Health Professions Tracking Service  
 Nebraska DHHS - Office of Rural Health  
 November, 2018

Source: National Center for Rural Health Works

# Financial Impact of All-Time Obligated National Health Service Corps Loan Repayment and Scholarship Program Providers on Nebraska



## Financial Impact (Dollars)



Professions and Their Total Impacts on the State: (\$3,473,400,000)

Medicine: \$2,180,616,667  
 Advanced Practice Registered Nurse: \$314,358,333  
 Physician Assistant: \$892,091,667  
 Dentist: \$86,333,333  
 \*Behavioral Health: Unable to Determine  
 (Crete, Hastings, Lexington, Nebraska City, Norfolk, North Platte, Sidney, and South Sioux City  
 have had National Health Service  
 Corps participants that have a profession of Behavioral Health and  
 so are excluded from this map)

Cartography: Ryan Ossell | Community and Regional  
 Planning Student | DHHS Intern  
 For: Rachael Wolfe | Health Program Manager  
 Rachael.Wolfe@nebraska.gov

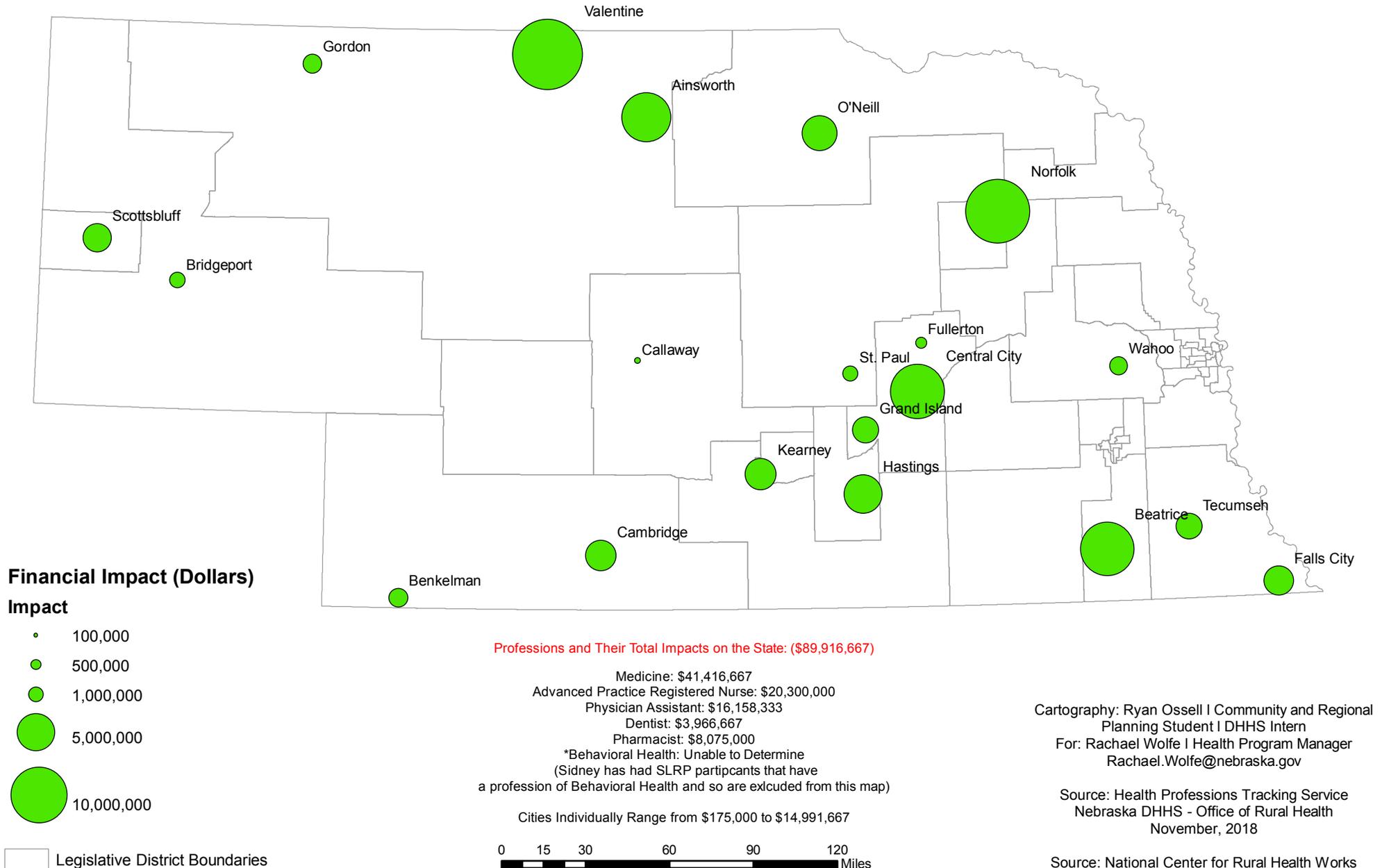
Source: Health Professions Tracking Service  
 Nebraska DHHS - Office of Rural Health  
 November, 2018

Legislative Districts

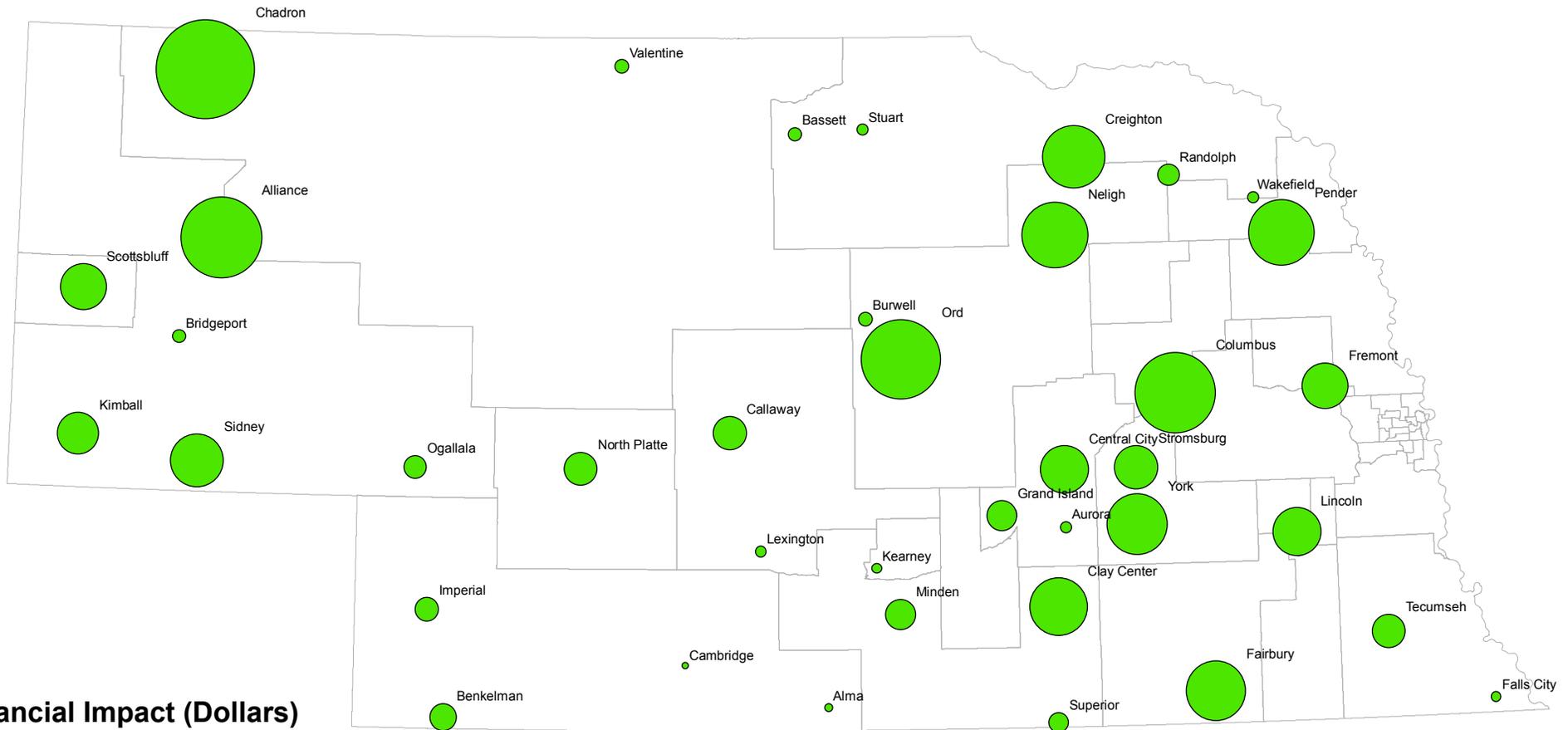
Cities Individually Range from \$233,333 to \$740,816,667

Source: National Center for Rural Health Works

# Financial Impact of All-Time Obligated National Health Service Corps State Loan Repayment Program (SLRP) Providers on Nebraska



# Financial Impact of Currently Obligated Nebraska Loan Repayment Program and Nebraska Student Loan Program Providers on Nebraska



## Financial Impact (Dollars) Impact

- 100,000
- 500,000
- 1,000,000
- 5,000,000
- 10,000,000

□ Legislative District Boundaries

Professions and Their Total Impacts on the State: (\$237,705,000)

Medicine: \$131,366,667  
 Advanced Practice Registered Nurse: \$48,825,000  
 Physician Assistant: \$48,533,333  
 Dentist: \$2,666,667  
 Pharmacist: \$2,533,333  
 Physical Therapist: \$2,362,500  
 Occupational Therapist: \$1,417,500  
 \*Behavioral Health: Unable to Determine

Cities Individually Range from \$233,333 to \$26,308,333

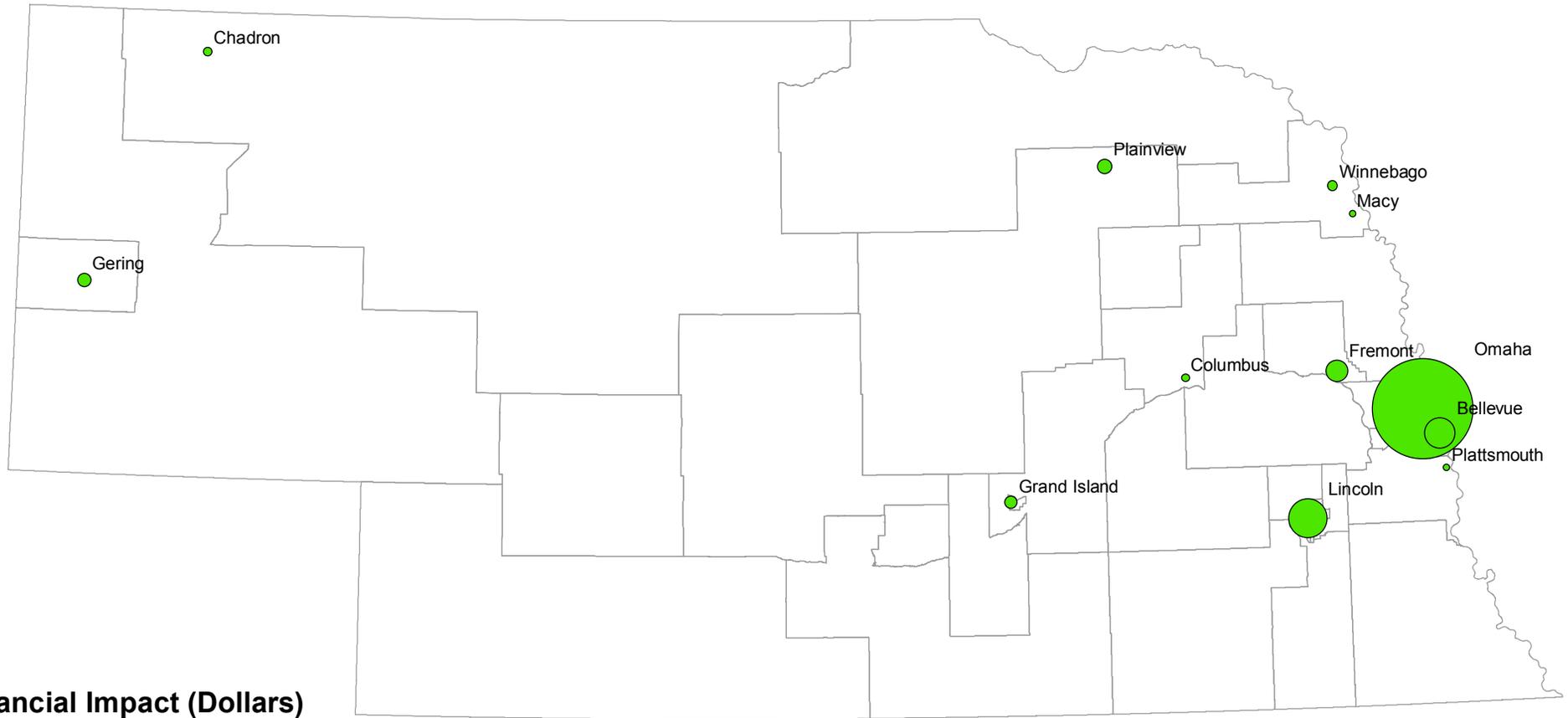


Cartography: Ryan Ossell | Community and Regional Planning Student | DHHS Intern  
 For: Rachael Wolfe | Health Program Manager  
 Rachael.Wolfe@nebraska.gov

Source: Health Professions Tracking Service  
 Nebraska DHHS - Office of Rural Health  
 November, 2018

Source: National Center for Rural Health Works

# Financial Impact of Currently Obligated National Health Service Corps Loan Repayment and Scholarship Programs Providers on Nebraska



## Financial Impact (Dollars)

### Impact

- 100,000
- 500,000
- 1,000,000
- 5,000,000
- 10,000,000

Professions and Their Total Impacts on the State: (\$51,725,000)

Medicine: \$27,650,000  
 Advanced Practice Registered Nurse: \$14,000,000  
 Physician Assistant: \$2,508,333  
 Dentist: \$7,566,667  
 \*Behavioral Health: Unable to Determine  
 (Lexington, Norfolk, O'Neill, and South Sioux City have National Health Service Corps participants that have a profession of Behavioral Health and so are excluded from this map)

Cities Individually Range from \$291,667 to \$33,650,000



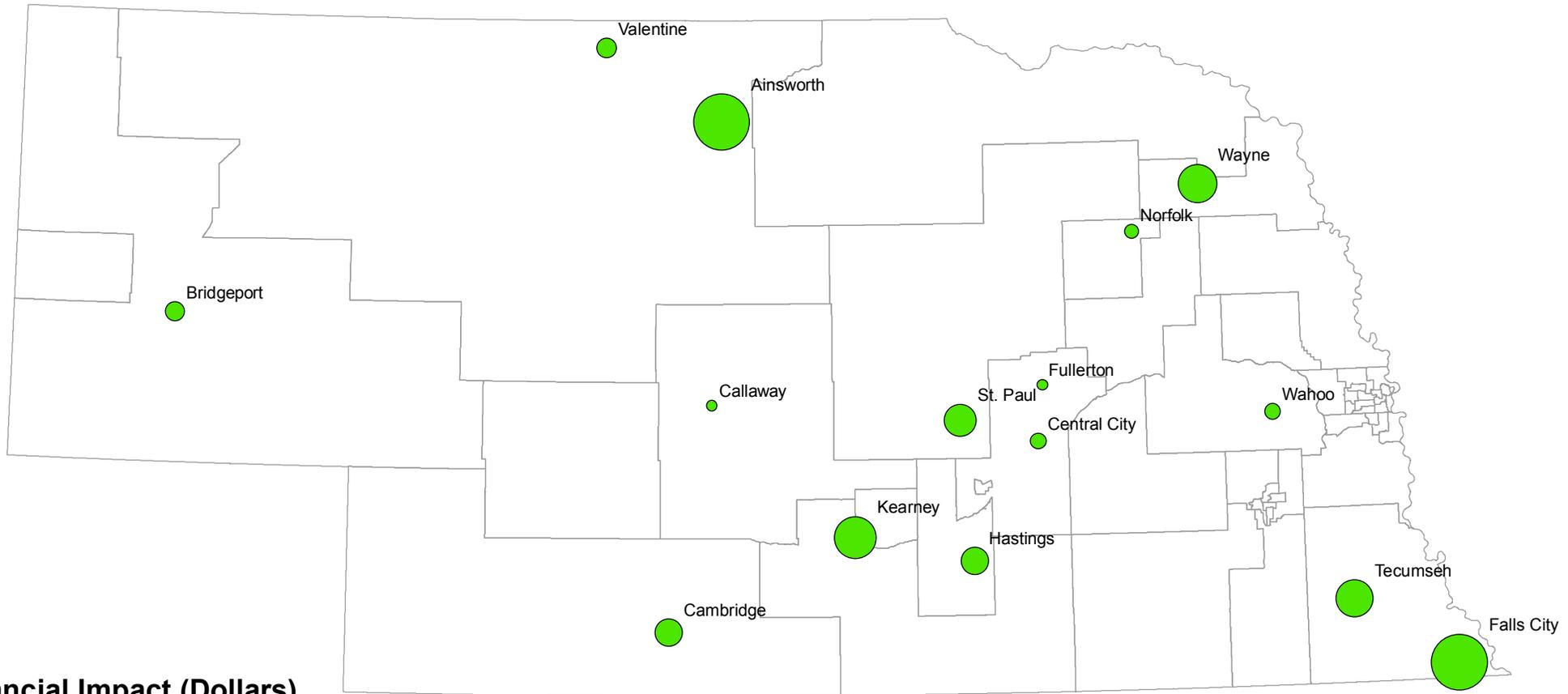
Legislative Districts

Cartography: Ryan Ossell | Community and Regional Planning Student | DHHS Intern  
 For: Rachael Wolfe | Health Program Manager  
 Rachael.Wolfe@nebraska.gov

Source: Health Professions Tracking Service  
 Nebraska DHHS - Office of Rural Health  
 November, 2018

Source: National Center for Rural Health Works

# Financial Impact of Currently Obligated National Health Service Corps State Loan Repayment Program (SLRP) Providers on Nebraska



## Financial Impact (Dollars)

### Impact

- 100,000
- 250,000
- 500,000
- 750,000
- 1,000,000

□ Legislative Districts

Professions and Their Total Impacts on the State: (\$16,735,417)

Medicine: \$7,350,000  
 Advanced Practice Registered Nurse: \$3,616,667  
 Physician Assistant: \$3,150,000  
 Dentist: \$600,000  
 Pharmacist: \$2,018,750  
 \*Behavioral Health: Unable to Determine

(Beatrice, Grand Island, and Sidney have SLRP participants that have a profession of Behavioral Health and so are excluded from this map)

Cities Individually Range from \$175,000 to \$3,150,000

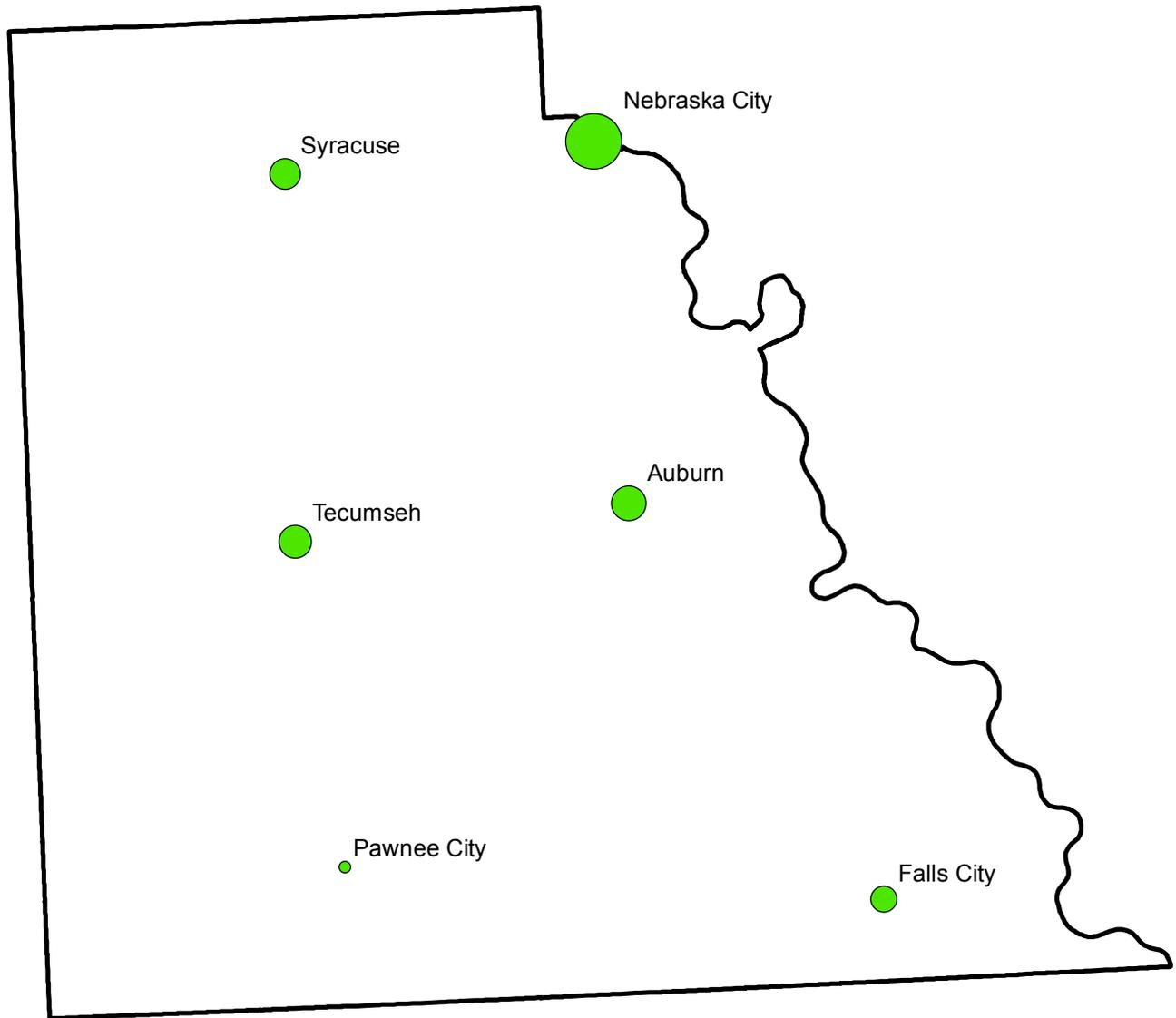


Cartography: Ryan Ossell | Community and Regional Planning Student | DHHS Intern  
 For: Rachael Wolfe | Health Program Manager  
 Rachael.Wolfe@nebraska.gov

Source: Health Professions Tracking Service  
 Nebraska DHHS - Office of Rural Health  
 November, 2018

Source: National Center for Rural Health Works

# Financial Impact of All-Time Obligated Nebraska Loan Repayment and Nebraska Student Loan Programs Providers on Nebraska Legislative District 1




## Financial Impact (\$1,000)

### Impact

- 10,000
- 25,000
- 50,000
- 75,000
- 100,000

▭ Legislative District Boundary

Total Financial Impact: \$508,271,000

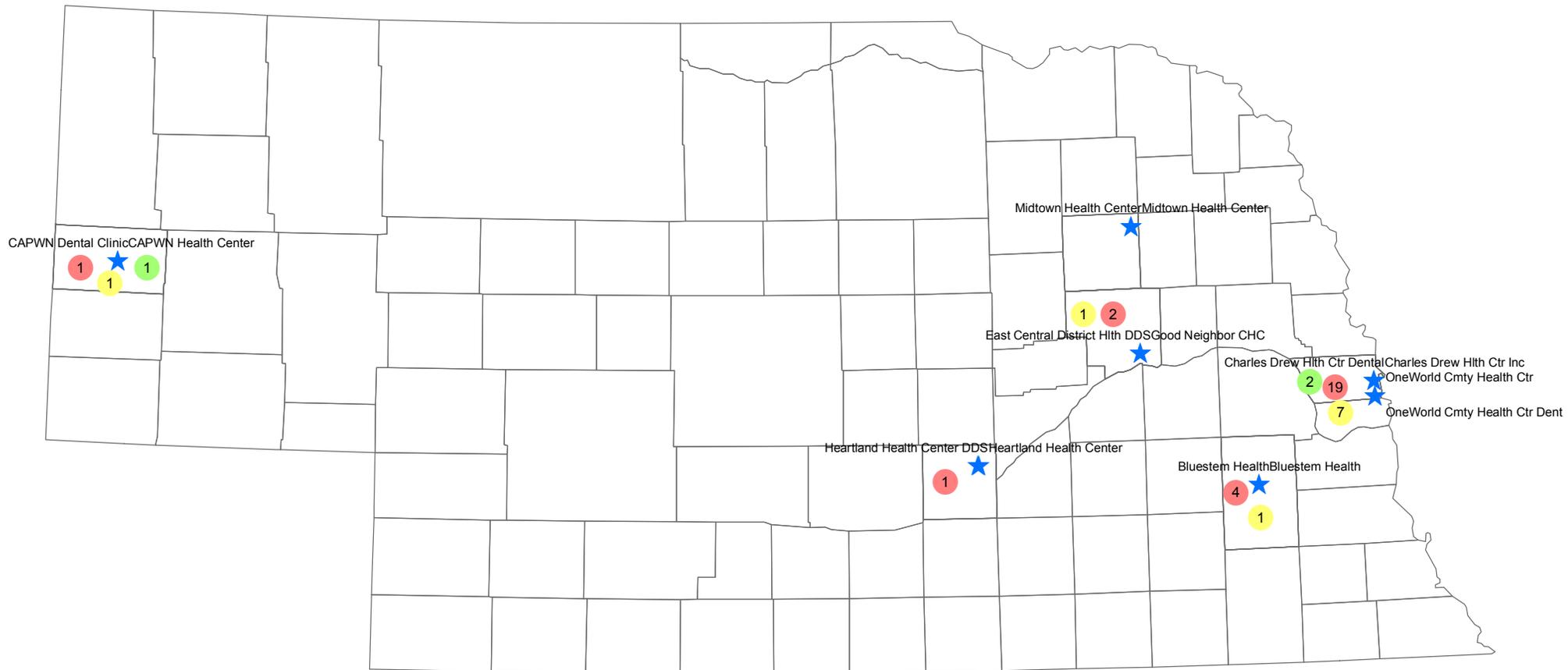


Cartography: Ryan Ossell | Community and Regional Planning Student | DHHS Intern  
 For: Rachael Wolfe | Health Program Manager  
 Rachael.Wolfe@nebraska.gov

Source: Health Professions Tracking Service  
 Nebraska DHHS - Office of Rural Health  
 November, 2018

Source: National Center for Rural Health Works

# Currently Serving National Health Service Corps Loan Repayment and Scholarship Providers by Profession that are at Community Health Center Sites (40 Total)



27	Physician, Advanced Practice Registered Nurse, Physician Assistant
3	Psychiatrist, Psychologist, Licensed Mental Health Practitioner
10	Dentist
★	Community Health Centers

Numbers in circles on map refer to the count per county, whereas the numbers in the legend refer to the total count of the profession

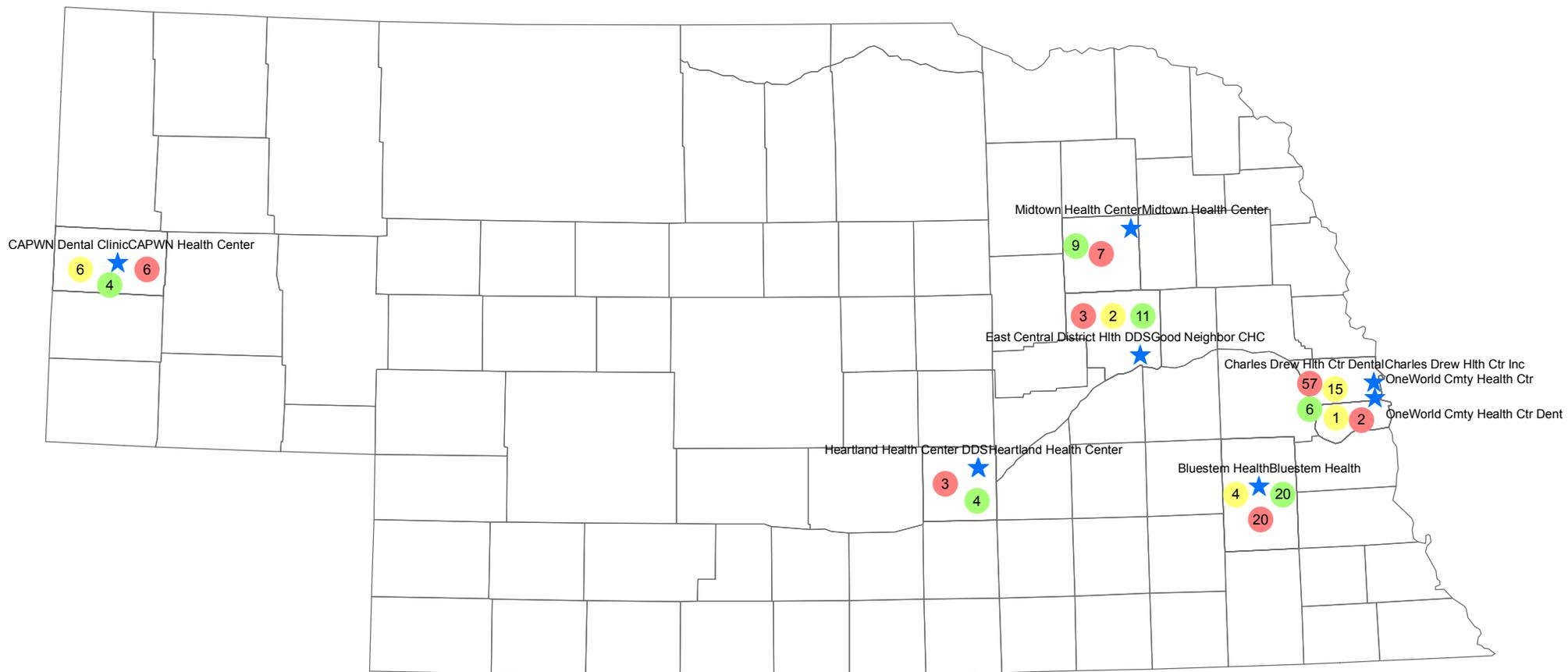
Of the 64 total National Health Service Corps Loan Repayment and Scholarship Providers that are Currently Serving in Nebraska, 40 Serve at Community Health Center Sites

Financial Impact of Each Profession on Nebraska Community Health Center Sites:  
 Physician (\$1,400,000) - \$12,600,000 total  
 Physician Assistant (\$700,000) - \$2,100,000 total  
 Advanced Practice Registered Nurse (\$700,000) - \$10,500,000 total  
 Dentist (\$400,000) - \$4,000,000 total  
 Psychiatrist, Psychologist, Licensed Mental Health Practitioner - No impact value calculated  
**All Professions - \$29,200,000 total**

Cartography: Ryan Ossell | Community and Regional Planning Student | DHHS Intern  
 For: Rachael Wolfe | Health Program Manager  
 Rachael.Wolfe@nebraska.gov

Source: Health Professions Tracking Service  
 Nebraska DHHS - Office of Rural Health  
 November, 2018

# All Time National Health Service Corps Loan Repayment and Scholarship Providers by Profession that are at Community Health Center Sites (180 Total)



98	Physician, Advanced Practice Registered Nurse, Physician Assistant
54	Psychiatrist, Psychologist, Licensed Mental Health Practitioner
28	Dentist
★	Community Health Centers

Numbers in circles on map refer to the count per county, whereas the numbers in the legend refer to the total count of the profession

Of the 343 total National Health Service Corps Loan Repayment and Scholarship Providers that have served an obligation in Nebraska, 180 have served at Community Health Center Sites

### Financial Impact of Each Profession on Nebraska Community Health Center Sites:

Physician (\$1,400,000) - \$792,750,000 total  
 Physician Assistant (\$700,000) - \$366,916,667 total  
 Advanced Practice Registered Nurse (\$700,000) - \$158,491,667 total  
 Dentist (\$400,000) - \$72,133,333 total  
 Psychiatrist, Psychologist, Licensed Mental Health Practitioner - No impact value calculated  
**All Professions - \$1,390,291,667 total**

Cartography: Ryan Ossell | Community and Regional Planning Student | DHHS Intern  
 For: Rachael Wolfe | Health Program Manager  
 Rachael.Wolfe@nebraska.gov

Source: Health Professions Tracking Service  
 Nebraska DHHS - Office of Rural Health  
 November, 2018